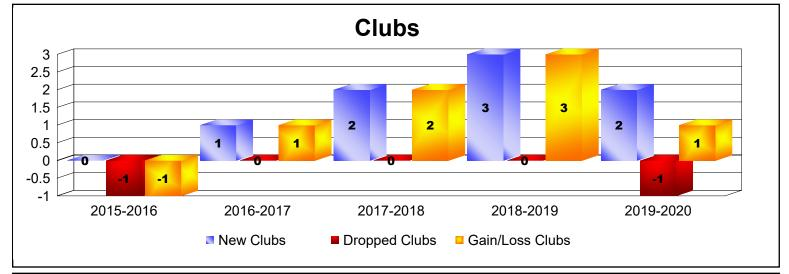
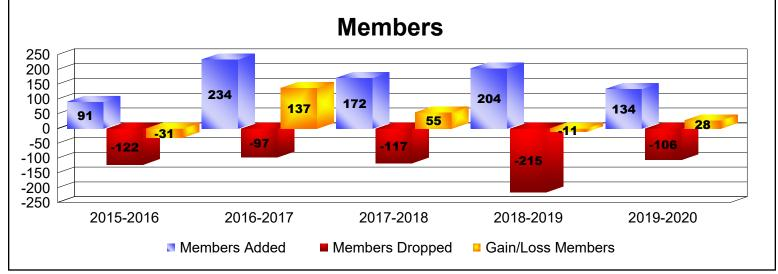
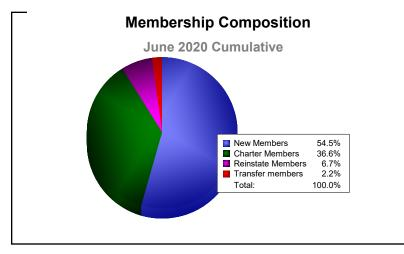
District N 3

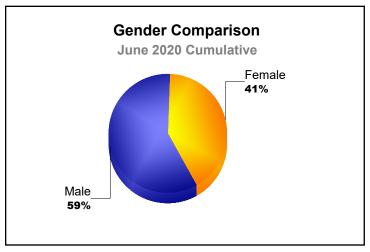
As of June 2020 Cumulative

Year	New Clubs	Dropped Clubs	Gain/ Loss Clubs	New Members	Charter Members	Reinstate Members	Transfer Members	Total Member Added	Total Members Dropped	Gain/ Loss Members
2015-2016	0	-1	-1	84	1	6	0	91	-122	-31
2016-2017	1	0	1	195	32	3	4	234	-97	137
2017-2018	2	0	2	114	50	4	4	172	-117	55
2018-2019	3	0	3	83	112	8	1	204	-215	-11
2019-2020	2	-1	1	73	49	9	3	134	-106	28
Average	2	0	1	110	49	6	2	167	-131	36









MBR0065 Page 1 of 1 7/7/2020 3:47:02AM